

LRMC Series

Linear Recessed Mount Ceiling LED

A linear LED fixture rated for damp location and specifically designed for recessed, marine ceiling systems (DAMPA).

Offered in two sizes: 2x1 and 4x1 with parallel (PAR) and perpendicular (PER) configurations and marine-grade mounting brackets for fast and easy installation. Optional two hour emergency battery backup and switchable red or blue LEDs on separate circuit for nighttime operations.

Key Applications

Commercial Fishing Vessels
Tug, Tow and Push Boats
Dredges and Work Barges
Military Service Vessels
Offshore Supply Vessels
Ferries, Passenger and Research Vessels
Super Yachts

Compliances

UL/cUL Listed to:

- UL 1598 Suitable for Damp Locations
- UL 1598A Inside Type (Drip Proof)
- UL 924 Emergency Lighting Equipment

ABS

IP44

FCC Part 15 Class A

Specifications

Construction	Cold rolled steel housing			
Finish	Marine-grade powder coat in white			
Hardware	Marine grade 316 stainless steel			
	2 foot - up to 3200 lumens - 28W (standard), up to 800 lumens - 12W (red) - up to 400 lumens - 14W (blue)			
Light source	4 foot - up to 5400 lumens - 48W (standard), up to 1300 lumens - 19W (red), up to 700 lumens - 25W (blue) , over 10,000 lumens - 96W (HO - high output)			
	CCT - cool white 5000K, neutral white 4000K (standard)			
	Red or blue LEDs option on a separate circuit for nighttime operations			

Specifications

Translucent diffuser (white) Acrylic prismatic (clear) AC 120-277V 50/60Hz 1-10V dimmable Field adjustable output, four unique dimming levels Power factor > 0.9 THD <15% Ambient operating temperature Designed for recessed parallel (PAR) or perpendicular (PER) mounting in a linear interlocking ceiling system (DAMPA). Mounting brackets included. Wiring 3/4 inch (2) and 1/2 inch (2) knockouts Operating lifetime L80 > 100,000 hours per TM-21 2 foot (PAR): standard white - 15 lbs (6.8 kg), white/red - 16.3 lbs (7.4 kg), white/red with EMB - 18 lbs (8.16 kg) 4 foot (PAR): standard white - 29 lbs (13.15 kg), white/red - 30.3 lbs (13.74 kg), white/red with EMB - 32 lbs (14.52 kg) Dimensions 2 foot model (PAR) - 25.1 in (63.8cm) x 12.625 in (32cm) x 3.125 in (7.94cm) 4 foot model (PAR) - 49.1 in (124.7cm) x 12.625 in (32cm) x 3.125 in (7.94cm) Input power 120-277V, 50/60Hz 2 foot - up to 27 watts (charging) 4 foot - up to 51 watts (charging) Minimum 120 minute run time Warranty 5 years					
Power factor > 0.9 THD < 15% Ambient operating temperature	Lens	, , , , , , , , , , , , , , , , , , ,			
THD < 15% Ambient operating temperature Designed for recessed parallel (PAR) or perpendicular (PER) mounting in a linear interlocking ceiling system (DAMPA). Mounting brackets included. Wiring 3/4 inch (2) and 1/2 inch (2) knockouts Operating lifetime L80 > 100,000 hours per TM-21 2 foot (PAR): standard white - 15 lbs (6.8 kg), white/red - 16.3 lbs (7.4 kg), white/red with EMB - 18 lbs (8.16 kg) 4 foot (PAR): standard white - 29 lbs (13.15 kg), white/red - 30.3 lbs (13.74 kg), white/red with EMB - 32 lbs (14.52 kg) Dimensions 2 foot model (PAR) - 25.1 in (63.8cm) x 12.625 in (32cm) x 3.125 in (7.94cm) 4 foot model (PAR) - 49.1 in (124.7cm) x 12.625 in (32cm) x 3.125 in (7.94cm) Input power 120-277V, 50/60Hz 2 foot - up to 27 watts (charging) 4 foot - up to 51 watts (charging) Minimum 120 minute run time	Driver	1-10V dimmable Field adjustable output, four unique dimming			
Ambient operating temperature -20°C to +40°C (standard) 0°C to +40°C (EMB) Designed for recessed parallel (PAR) or perpendicular (PER) mounting in a linear interlocking ceiling system (DAMPA). Mounting brackets included. Wiring 3/4 inch (2) and 1/2 inch (2) knockouts Designed for recessed parallel (PAR) or perpendicular (PER) mounting in a linear interlocking ceiling system (DAMPA). Mounting brackets included. Wiring L80 > 100,000 hours per TM-21 2 foot (PAR): standard white - 15 lbs (6.8 kg), white/red - 16.3 lbs (7.4 kg), white/red with EMB - 18 lbs (8.16 kg) 4 foot (PAR): standard white - 29 lbs (13.15 kg), white/red - 30.3 lbs (13.74 kg), white/red with EMB - 32 lbs (14.52 kg) Dimensions 2 foot model (PAR) - 25.1 in (63.8cm) x 12.625 in (32cm) x 3.125 in (7.94cm) 4 foot model (PAR) - 49.1 in (124.7cm) x 12.625 in (32cm) x 3.125 in (7.94cm) Input power 120-277V, 50/60Hz 2 foot - up to 27 watts (charging) 4 foot - up to 51 watts (charging) Minimum 120 minute run time	Power factor	> 0.9			
operating temperature Designed for recessed parallel (PAR) or perpendicular (PER) mounting in a linear interlocking ceiling system (DAMPA). Mounting brackets included. Wiring 3/4 inch (2) and 1/2 inch (2) knockouts L80 > 100,000 hours per TM-21 2 foot (PAR): standard white - 15 lbs (6.8 kg), white/red - 16.3 lbs (7.4 kg), white/red with EMB - 18 lbs (8.16 kg) 4 foot (PAR): standard white - 29 lbs (13.15 kg), white/red - 30.3 lbs (13.74 kg), white/red with EMB - 32 lbs (14.52 kg) Dimensions Dimensions 2 foot model (PAR) - 25.1 in (63.8cm) x 12.625 in (32cm) x 3.125 in (7.94cm) 4 foot model (PAR) - 49.1 in (124.7cm) x 12.625 in (32cm) x 3.125 in (7.94cm) Input power 120-277V, 50/60Hz 2 foot - up to 27 watts (charging) 4 foot - up to 51 watts (charging) Minimum 120 minute run time	THD	< 15%			
Mounting perpendicular (PER) mounting in a linear interlocking ceiling system (DAMPA). Mounting brackets included. Wiring 3/4 inch (2) and 1/2 inch (2) knockouts Operating lifetime L80 > 100,000 hours per TM-21 Veight 2 foot (PAR): standard white - 15 lbs (6.8 kg), white/red - 16.3 lbs (7.4 kg), white/red with EMB - 18 lbs (8.16 kg) 4 foot (PAR): standard white - 29 lbs (13.15 kg), white/red - 30.3 lbs (13.74 kg), white/red with EMB - 32 lbs (14.52 kg) Dimensions 2 foot model (PAR) - 25.1 in (63.8cm) x 12.625 in (32cm) x 3.125 in (7.94cm) 4 foot model (PAR) - 49.1 in (124.7cm) x 12.625 in (32cm) x 3.125 in (7.94cm) Input power 120-277V, 50/60Hz 2 foot - up to 27 watts (charging) 4 foot - up to 51 watts (charging) Minimum 120 minute run time	operating	· · · · · · · · · · · · · · · · · · ·			
Operating lifetime L80 > 100,000 hours per TM-21 Veight 2 foot (PAR): standard white - 15 lbs (6.8 kg), white/red - 16.3 lbs (7.4 kg), white/red with EMB - 18 lbs (8.16 kg) 4 foot (PAR): standard white - 29 lbs (13.15 kg), white/red - 30.3 lbs (13.74 kg), white/red with EMB - 32 lbs (14.52 kg) Dimensions 2 foot model (PAR) - 25.1 in (63.8cm) x 12.625 in (32cm) x 3.125 in (7.94cm) 4 foot model (PAR) - 49.1 in (124.7cm) x 12.625 in (32cm) x 3.125 in (7.94cm) Input power 120-277V, 50/60Hz 2 foot - up to 27 watts (charging) 4 foot - up to 51 watts (charging) 4 foot - up to 51 watts (charging) Minimum 120 minute run time	Mounting	perpendicular (PER) mounting in a linear interlocking ceiling system (DAMPA).			
L80 > 100,000 hours per 1M-21	Wiring	3/4 inch (2) and 1/2 inch (2) knockouts			
Weight white/red - 16.3 lbs (7.4 kg), white/red with EMB - 18 lbs (8.16 kg) 4 foot (PAR) : standard white - 29 lbs (13.15 kg), white/red - 30.3 lbs (13.74 kg), white/red with EMB - 32 lbs (14.52 kg) Dimensions 2 foot model (PAR) - 25.1 in (63.8cm) x 12.625 in (32cm) x 3.125 in (7.94cm) 4 foot model (PAR) - 49.1 in (124.7cm) x 12.625 in (32cm) x 3.125 in (7.94cm) Input power 120-277V, 50/60Hz 2 foot - up to 27 watts (charging) 4 foot - up to 51 watts (charging) Minimum 120 minute run time		L80 > 100,000 hours per TM-21			
in (32cm) x 3.125 in (7.94cm) 4 foot model (PAR) - 49.1 in (124.7cm) x 12.625 in (32cm) x 3.125 in (7.94cm) Input power 120-277V, 50/60Hz 2 foot - up to 27 watts (charging) 4 foot - up to 51 watts (charging) Minimum 120 minute run time	Weight	white/red - 16.3 lbs (7.4 kg), white/red with EMB - 18 lbs (8.16 kg) 4 foot (PAR) : standard white - 29 lbs (13.15 kg), white/red - 30.3 lbs (13.74 kg), white/red			
EMB 2 foot - up to 27 watts (charging) 4 foot - up to 51 watts (charging) Minimum 120 minute run time	Dimensions	in (32cm) x 3.125 in (7.94cm) 4 foot model (PAR) - 49.1 in (124.7cm) x 12.625			
Warranty 5 years	ЕМВ	2 foot - up to 27 watts (charging) 4 foot - up to 51 watts (charging)			
	Warranty	5 years			

For IES files, see website or contact factory


LRMC Series

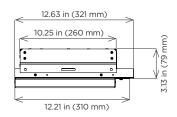


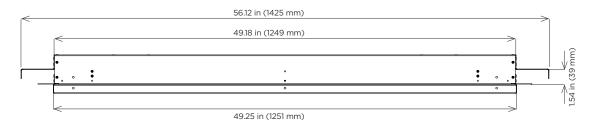


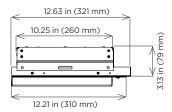
Dimensions

Parallel Model Dimensions - Inch (mm)

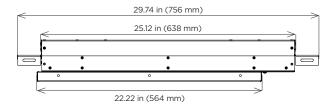


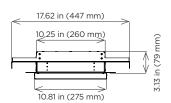


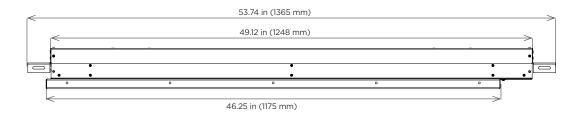


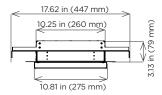


Perpendicular Model Dimensions - Inch (mm)









LRMC Series





Ordering Information

Example: LRMC-2-PAR-DF-AC-40K-EMB

Series	Length	Mounting	Lens	Voltage	ССТ	Options
LRMC	2	PAR	DF	AC	40K	EMB
	4	PER	PM		50K	RED 1,2
						BLU 1,2
						HO ^{1,2} , ³

Length		Mounting		Lens	Lens Voltage		CCT		
2	2 foot model	PAR	parallel	DF	diffuse	AC	120-277VAC	40K	4000K
4	4 foot model	PER	perpendicular	PM	prismatic			50K	5000K

Options

EMB 120 minute emergency backup battery

RED 1,2 Red LEDs on separate circuit for nighttime operations

BLU 1,2 Blue LEDs on separate circuit for nighttime operations

HO 1,2,3° High Output LED performance package

Notes

- 1 Please contact factory for availability. Extended lead times may apply.
- 2 RED, BLUE, or HO led option will not operate with emergency battery backup
- 3 Only available with 4FT model

Special Projects: We may be able to accommodate your special projects, so please don't hesitate to ask about additional options. Minimum order quantities and/or extended lead times will apply. Contact your Phoenix representative with specific inquiries.

Product design and specifications are subject to change without notice. The most current version of this specification sheet can be found at www.phoenixlighting.com.