

Conquer™ Series Linear

Mid-watt Hazardous Rated Linear LED

Hazardous and high-temperature rated linear lighting
LED lighting designed for the most extreme environments
Versatile design allows for various mounting and wiring options
Ideal for paper mills, steel mills, processing facilities, foundries,
oil and petrochemical complexes and more

Key Applications

High Temperature Applications:

- -Steel mills
- -Paper & pulp mills
- -Foundries
- -Power plants
- -Processing plants

Hazardous Applications:

- -Oil & gas refineries
- -Food & beverage processing LNG carriers
- -Petroleum & chemical tankers
- -Fuel depots
- -Drilling rigs
- -Aircraft maintenance
- -Wastewater treatment plants

Compliances

UL/cUL Listed to:

- UL 1598 Suitable for Wet Locations
- UL 844 Hazardous Location (-40°C to +55°C)
 Class I, Division 2 Groups A, B, C, D

T4, 135°C (275°F) maximum surface temperature Class II, Division 2 Groups F, G

T4A, 120°C (248°F) maximum surface temperature Class III

- CSA C22.2 No. 137-18
- CSA C22.2 No. 250.0
- CSA C22.2 No. 250.13

IP67

NEMA 6

Specifications

Construction	Cast aluminum housing				
Finish	Gray powder coat				
Hardware	316 stainless steel				
Lens	5 mm tempered glass - standard				
Light source	Up to 60W (2ft, 6600 lumens) and 80W (4ft, 9400 lumens) Cool white (5000K) LEDs (CW) Additional color temperatures - contact factory				
Power source	120V or 277V, 50/60Hz 60,000 hour rated life (55C)				
Surge protection	6 kV				
Wiring	1 x M25 10 foot (3 meter) foot cable (standard)				
Ambient operating temperature	-40°C to +85°C				
Mounting	Various mounting accessories (order separately)				
Vibrations	3 Grms, 100-2200 Hz along 3 axes				
Fixture weight	2 ft: 13.9 lbs (6.3 kg) 4 ft: 25.6 lbs (11.6 kg)				
Warranty	5 years (-40°C to +64°C ambient temperature) 2 years (+65°C to +85°C ambient temperature)				

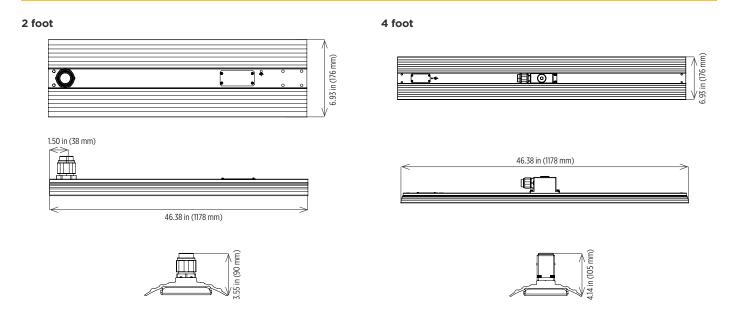
For IES files, see website or contact factory

Conquer™ Series Linear

Mid-watt Hazardous Rated Linear LED



Dimensions



Ordering Information

Example: CQL-2-60-CW-120-TE

Fixture	Length	Color Temperature	Voltage	Options
CQL	2-60	CW	120	TE ¹
	4-80		277	SE ²

Length		Color Temperature		Voltage		Options	
2-60	2 foot, 60W, 6600 lumens	CW	Cool white	120	120V, 50/60 Hz	TE 1	Top entry
4-80	4 foot, 80W, 9400 lumens			277	277V, 50/60 Hz	SE ²	Side entry

Notes

- 1 Required for stanchion mount
- 2 Not available on 2 foot model

Special Projects: We may be able to accommodate your special projects, so please don't hesitate to ask about additional options. Minimum order quantities and/or extended lead times will apply. Contact your Phoenix representative with specific inquiries.



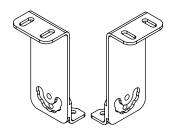
Conquer™ Series Linear

Mid-watt Hazardous Rated Linear LED

Mounting Accessories (order separately)

Wall/Ceiling Mounting Bracket

WCM-CQL



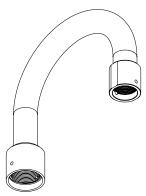
Stanchion Mount Bracket (25°) 1,2

25S-CQL4



Stanchion Mount Bracket (90°) 1,2

90S-CQL4



Notes

- 1 Must order fixture with TE (top entry and 10 foot cable) option
- 2 Only available on 4 foot models

Product design and specifications are subject to change without notice. The most current version of this specification sheet can be found at www.phoenixlighting.com.