

DWT docklite[®]

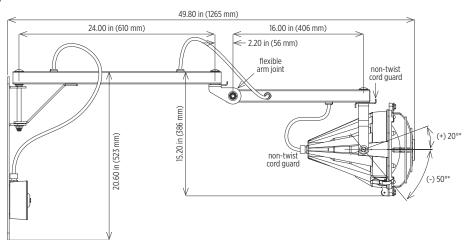
Wet Location Task Light



Wet location task light
Copper-free, cast aluminum housing for corrosion resistance
Available with incandescent lamp head
Steel arm with wrist-action joint available in 42 or 60 inch lengths

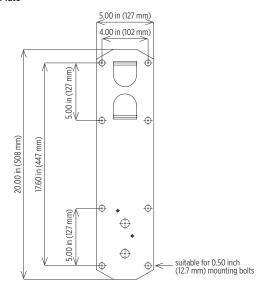
Dimensions

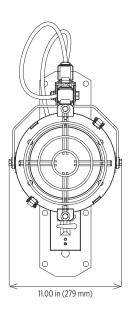
42 inch arm

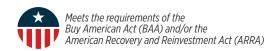


*indicates maximum adjustment of light beam axis from horizontal

Mounting Plate











Wet Location Task Light



Specifications

Construction	Copper-free, cast aluminum housing		
Finish	Yellow thermoset powder coat		
Hardware	Zinc plated steel		
Arm	1.50 inch square steel tube with wrist-action joint 42.19 (42 inch arm) or 60.19 (60 inch arm) inch lengths		
Lens	Tempered glass lens and wire guard		
Light source	Incandescent BR40 and PAR38 with medium screw base, up to 300W		
Power source	120V, 60Hz		
Wiring	Three-conductor grounded cord from fixture to switch on wall bracket		
Ambient operating temperature	+5°C to +25°C		
Mounting	Zinc plated steel bracket Easy retrofit with almost any existing DWT		
Weight	42 inch: 30.0 lb (13.6 kg) 60 inch: 36.0 lb (16.3 kg)		
Warranty	3 years		

Contact factory for IES files

Compliances

UL/cUL Listed to:

 UL 1598 Suitable for Wet Locations CSA Certified Indoor/Outdoor

Ordering Information

Example: DL-INC-DWT-42

Fixture	Wattage/Type	Part	Length
DL	INC	DWT	42
			60

Wattage/Type Length

 INC
 Incandescent (PAR38/BR40; 300W max)
 42
 42 inch arm

 60
 60 inch arm

Special Projects: We may be able to accommodate your special projects, so please don't hesitate to ask about additional options. Minimum order quantities and/or extended lead times will apply. Contact your Phoenix representative with specific inquiries.

Product design and specifications are subject to change without notice. The most current version of this specification sheet can be found on our website: www.phoenixlighting.com.