



# DURABLE LIGHTING BUILT TO PERFORM



With unrivaled industry expertise and the highest level of technology available, Phoenix light fixtures bring a new level of safety and efficiency to your operations.







# **Phoenix Lighting**

BY THE NUMBERS

Just a few of the reasons you can count on Phoenix.

continents with Phoenix lighting

years manufacturing lights

100 % commitment to service and quality

years in business

400,000

128

LED fixtures

# Every day, with every light, and for every project ...

... we are committed to durability. As we design, engineer and manufacture our products, we are constantly thinking about who is using them and what they need to do their jobs safely and effectively.



# Our fixtures have been tested and proven ...

... in the most extreme conditions for over 77 years. We use measures like superior LEDs, potted drivers, high quality finishes and marine grade components to ensure our fixtures last longer than any other option.

We test our fixtures by exposing them to the most extreme scenarios – shock, vibration, moisture, hazardous conditions ... Phoenix sends every fixture out the door with the confidence that it will stand up to the intended environment.





**Industrial Lighting Industrial Lighting** 

# **High-wattage Flood Lighting**



EcoMod® 2 Series Heavy Duty LED Floodlight

US Design Patent No. US D805,241 S

### **Key applications:**

- facility & perimeter lighting
- bridges
- parking lots
- interior & exterior uplighting
- overhead cranes
- airport hangers









Wattage 151W, 303W (pictured) or 450W Lumens up to 15,900, 31,800 or 47,700 Warranty 5 years





### ModCom® 2 Series Hazardous Rated LED Floodlight

US Design Patent No. US D805,241 S

### **Key applications:**

- hazardous locations
- high bay lighting
- maintenance hangers
- waste water & sewer treatment plants









Wattage up to 145W, 290W (pictured) or 435W Lumens up to 14,000, 28,000 or 42,000 Warranty 5 years



### **Ascend Series**

Suspension Mounted LED High Bay Floodlight

### **Key applications:**

- warehouse lighting
- gymnasiums
- arenas





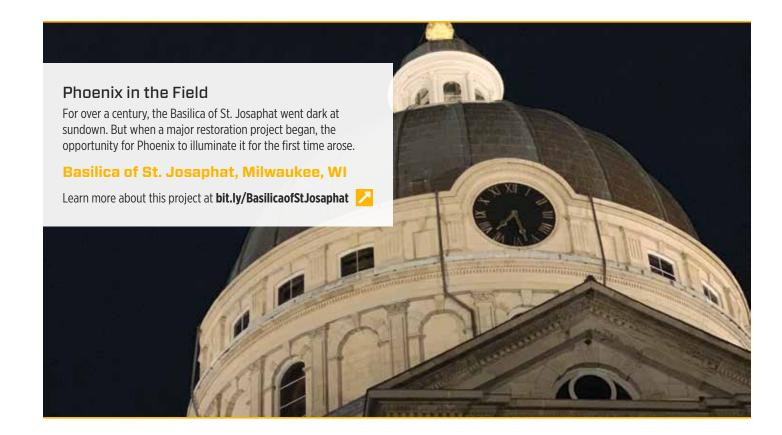




Wattage 100W or 230W (pictured) Lumens up to 13,000 or 30,000

Warranty 5 years

# **High-wattage Flood Lighting**





### Highland<sup>®</sup> Series

High Mast & Area LED Floodlight

### Key applications:

- container yard lighting
- large area high mast
- roadway high mast
- aviation ramps/aprons









Wattage up to 265W or 530W (pictured) Lumens up to 40,000 or 80,000 Warranty 5 years



### **Command Flood™ Series**

Marine Grade Floodlight

### **Key applications:**

- overhead crane lighting
- gantry crane lighting
- general area lighting







Wattage 120W (pictured), 240W or 360W Lumens up to 15,300, 32,000 or 48,000 Warranty 5 years





# A STATE OF THE PERSON OF THE P

# **Linear Lighting**



### **HDL-LED Series Heavy Duty LED**

### US Design Patent No. D720,875

### Key applications:

- electrical control rooms
- machine rooms
- waste water & sewer treatment plants
- petroleum overhead bays
- hazardous locations
- emergency backup lighting







Wattage 28W, 55W (pictured) or 83W Lumens 2850, 5700 or 8550

Warranty 5 years



### **LEDLT LED Tube Light**

### **Key applications:**

- task lighting
- catwalk & rail lighting
- outdoor seating
- washdown areas
- railcars







Wattage 10W Lumens 1250 Warranty 5 years



### ReadiLED™ Series

LED Snaplight® and Retrofit Tray

### **Key applications:**

- maintenance rooms
- parking garages
- car washes
- emergency backup lighting









Wattage 19W (pictured) or 38W Lumens 1975 or 3617 Warranty 3 years



### **LFXB LED Series**

**Explosion-proof Linear LED** 

### **Key applications:**

- maintenance/machine rooms
- interior lighting
- paint booths
- chemical plants
- waste water plants
- emergency backup lighting



Wattage 40W (pictured) or 80W Lumens up to 4200 or 8400 Warranty 3 years



# **Area & Vaporproof Lighting**



### Wayfinder™ **LED Accessway Light**

### **Patent Pending**

### **Key applications:**

- stairways
- tunnels & accessways
- elevator pits & under catwalks
- walkways & bridges
- deck lighting
- emergency backup lighting









Wattage 9W Lumens up to 1100 Warranty 5 years



### CVO

### **LED Area Light**

## **Key applications:**

- pathways, walkways & parks
- sorting facilities & distribution centers
- conveyor belts
- wharfs
- parking lots







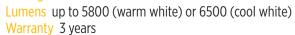

















### **Spire Series** LED Street/Area Light

### **Key applications:**

- Street and roadway lighting
- Parking lots
- Area lighting







Wattage 115W, 145W (pictured) or 180W Lumens 18,000, 24,000 or 30,000 Warranty 5 years

# **Area & Vaporproof Lighting**



# **Cube-Light**

Compact LED Area Light

Australian Design No. 359170; US Patent No. D762,321 S

### Key applications:

- stairways
- tunnels & accessways
- elevator pits & under catwalks
- walkways & bridges
- deck lighting









Wattage 13W Lumens up to 1000 Warranty 3 years



### **Metallic LED VP Series**

Vaporproof Fixture & Retrofit Kit

US Design Patent No. D642,327; US8,348,476 B2; D650,518

### **Key applications:**

- elevator pits
- parking garages
- outside cabin on tankers

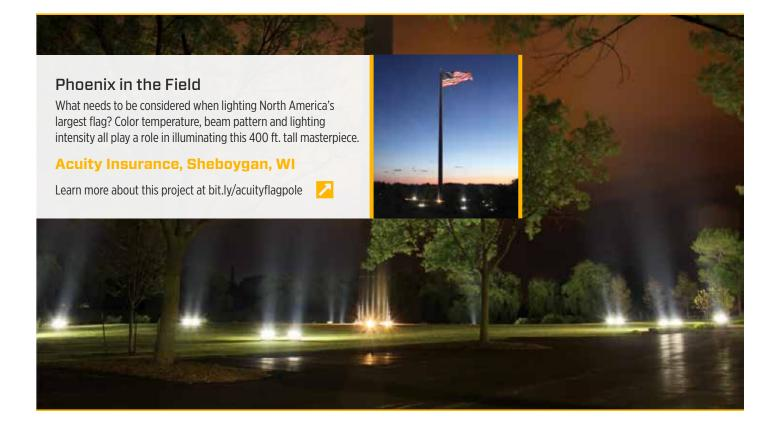








Wattage 17W Lumens 1336 Warranty 5 years







**Industrial Lighting Industrial Lighting** 

# **Mid-wattage Flood Lighting**



### Sturdilite® E-DC Series Low-voltage LED Floodlight

### Key applications:

- utility vehicles
- railcar maintenance vehicles
- crane cab lighting
- other mobile equipment
- solar powered out buildings



Wattage 15W, 24W, 56W or 90W Lumens up to 880, 1800, 4500 or 7100 Warranty 1 year



### Sturdilite® Master Series

Low-voltage LED Floodlight

### Key applications:

- utility vehicles
- railcar maintenance vehicles
- crane cab lighting
- · other mobile equipment
- solar powered out buildings







Wattage 24W or 48W Lumens up to 2500 or 5000 Warranty 3 years





Sturdilite<sup>®</sup> Grind 18W LED Floodlight

### Key applications:

- task lighting with magnetic base
- wash down areas inside machines
- uplighting
- portable cleaning
- flag lighting















**SturdiLED®** Super-rough Service LED Floodlight

### US Design Patent No. US D708,776

### Key applications:

- shakeout equipment in foundries
- interior & exterior uplighting
- underneath catwalks







Wattage 37W Lumens 2900 Warranty 5 years



**Mid-wattage Flood Lighting** 



### **Explosion-proof LED Floodlight**

### **Key applications:**

- grain industry
- construction sites
- distilleries & bottling facilities
- pharmaceutical plants
- oil & petroleum rigs



Wattage 39W Lumens 2540 Warranty 3-5 years





### Phoenix in the Field (front cover)


Phoenix has proudly illuminated the historic Wisconsin Capitol Dome for decades. But there was a lot at stake for the beautiful Madison skyline when they chose to upgrade to LED lighting.

### WI State Capitol Dome, Madison, WI

Learn more about this project at bit.ly/WisconsinCapitol













Phoenix Lighting 8711 West Port Avenue Milwaukee, WI 53224 USA Phone: +1 414.973.3300 Email: industrial@phoenixlighting.com www.phoenixlighting.com/industrial