

CF-250

# Command Flood® Series

#### Marine Industrial LED Floodlight

Designed to withstand moisture and corrosion found in marine and industrial installations

Rugged yet lightweight design

Customized mounting brackets for quick and easy installation
Stainless steel bracket and hardware for maximum corrosion resistance
Designed and manufactured in the USA

### **Key Applications**

Outdoor perimeters
Maritime vessel decks
Overhead cranes
Gantry cranes
General area lighting
Monument and landscape lighting

#### **Compliances**

UL/cUL Certified to:

- UL 1598 Suitable for Wet Locations
- UL 1598A Marine Outside Type (Saltwater)
- UL 844 Hazardous Location (-30°C to +50°C)
  - Class I, Division 2 Groups A, B, C, D
  - Class I, Zone 2, Groups IIC
  - T4, 135°C maximum surface temperature
- CSA C22.2 No. 250.0
- CSA C22.2 No. 137

ABS IP66

CE

LM79 and LM80 reports available upon request Buy American Act (BAA) Build America Buy America Act (BABA)

#### **Specifications**

Construction	Marine grade, aluminum housing Adjustable 316 stainless steel mounting harp (SSHRP) Adjustable waterline security bracket (NPL) (CF-150 only)
Finish	Type II anodized finish per MIL-A-8625



This product complies with domestic preference requirements such as BABA. For additional information, visit phoenixlighting.com or consult your representative.



This product complies with domestic preference requirements such as BAA or TAA. For additional information, visit phoenixlighting.com or consult your representative.

#### **Specifications**

Hardware	Marine grade (316) stainless steel			
Lens	Weatherproof, clear polycarbonate			
Light source	CF-150, 145W, up to 18,500 lumens CF-250, 240W, up to 32,000 lumens CF-375, 360W, up to 48,000 lumens CRI > 70 L90 > 100,000 hours per TM-21 Cool white 5000K (CW), neutral white 4000K (NW) or warm white 2700K (WW) LEDs			
Power source	120-277V, 50-60Hz or 277-480V, 50-60Hz Overload, over-voltage, over-temperature and short-circuit protection			
Surge protection	6kV line to line; 10kV line to earth (standard) 20 kA external SPD (optional)			
Wiring	Stranded wires Standard cord grip 6 - 12 mm (0.24 - 0.47 in) Standard junction box (JBOX) Optional 17 gauge, 3 conductor cord (CD), 72.00 in (1829 mm)			
Vibration	5 Grms, 100-2200 Hz			
Ambient operating temperature	-40°C to +50°C Designed for use in areas allowing air flow			
Humidity range	0% to 100%			
Mounting	Ceiling mount 220° harp rotation			
Safety cable	Safety cable included			
Weight/EPA	CF-150 model - 17.4 lbs (7.9 kg)/1.13 ft sq CF-250 model - 31.4 lbs (14.2 kg)/2.18 ft sq CF-375 model - 44.2 lbs (20 kg)/3.23 ft sq			
Warranty	5 years			

For IES files, see website or contact factory

**Phoenix Lighting** 8711 West Port Avenue Milwaukee, WI 53224 USA Phone: +1 414.973.3300 Toll Free: 800.438.1214 **www.phoenixlighting.com** 

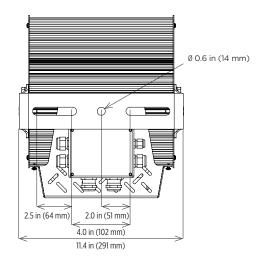
## Command Flood® Series

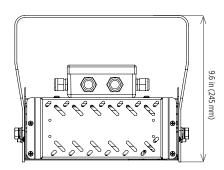
Marine Industrial LED Floodlight

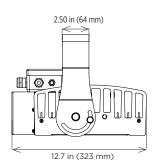


#### **Dimensions**

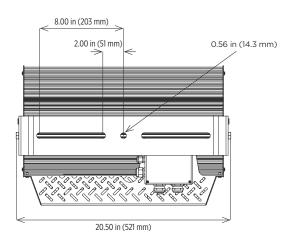
#### CF-150 Model

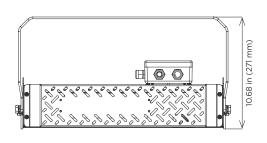


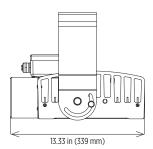




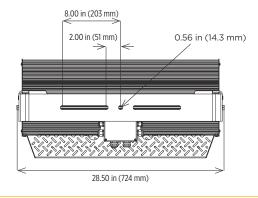
#### CF-250 Model

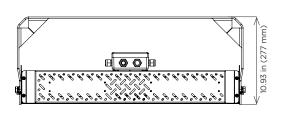


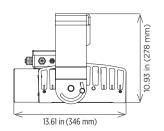




#### CF-375 Model







## Command Flood® Series

Marine Industrial LED Floodlight

### **Ordering Information**

Example: CF-150-SP-120-277-CW-SSHRP-CD

Fixture	Model	Optic	Voltage	ССТ	Mounting Bracket <sup>1</sup>	Options	Surge Protection
CF	150	VS	120-277	CW	SSHRP	JBOX	SPD
	250	SP	277-480	NW	NPL <sup>2</sup>	CD	
	375	MF		WW			
		WF					

Model		Optic		Voltage		CCT	
150	145W	VS	Very narrow spot	120-277	120-277V, 50-60Hz	CW	Cool white (5000K)
250	240W	SP	Spot	277-480	277-480V, 50-60Hz	NW	Neutral white (4000K)
375	360W	MF	Medium flood			WW	Warm white (2700K)
		WF	Wide flood				

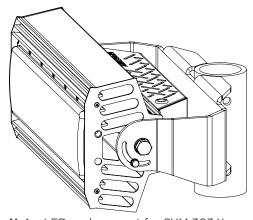
Mounting Bracket 1			S	Surge	Surge Protection	
SSHRP	Adjustable 316 stainless steel mounting bracket	JBOX	Junction box	SPD	20 kA max	
NPL <sup>2</sup>	Adjustable waterline security bracket with SYM 1218.3 plug (replacement for SYM 303.X)	CD	Provided with 72.00 in (1829 mm) cord with pigtail		discharge current	

#### Notes

- 1 Contact factory for additional mounting options
- 2 Only available with CF-150 models

**Special Projects:** We may be able to accommodate your special projects, so please don't hesitate to ask about additional options. Minimum order quantities and/or extended lead times will apply. Contact your Phoenix representative with specific inquiries.

#### **Adjustable Waterline Security Bracket (NPL)**



Note: LED replacement for SYM 303.X

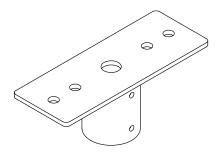
## Command Flood® Series

Marine Industrial LED Floodlight

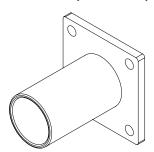


### **Mounting Accessories**

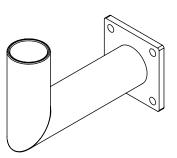
PTM-CF (Tenon Mount)



WM-2-S40 (Wall Mount)



WM90-2-S40 (90° Wall Mount)



Product design and specifications are subject to change without notice. The most current version of this specification sheet can be found at www.phoenixlighting.com.