

## Modular docklite Kits


## Head and Arm Kits for Loading Dock Lighting

Built for stability and smooth operation

Durable design in safety yellow for maximum visability

Available in 40 and 60 inch lengths





#### **Ordering Information**

**DLA2 (Metal LED Head)** 

**40 Inch Arm:** DLA2-12LED/DLSD-40-ARM-DS **60 Inch Arm:** DLA2-12LED/DLSD-60-ARM-DS

Fan Accessory: DL-FAN-18

#### DL-INC-LH (Plastic Head with LED Lamp)

**40 Inch Arm:** DL-INC-LH-LMP/DLSD-40-ARM-DS **60 Inch Arm:** DL-INC-LH-LMP/DLSD-60-ARM-DS

Fan Accessory: DL-FAN-18

#### **DLA2 Head Specifications**

Warranty	Lifetime
Construction	Cast aluminum housing Impact-resistant clear polycarbonate lens (PC)
Hardware	Stainless steel
Light source	9W, 1100 lumens 25° square beam angle
Power source	120V, 60Hz
Wiring	22.00 inch (559 mm) cord Recessed 3-prong IES (C-14) type plug
Ambient operating temperature	-40°C to +50°C

#### **DL-INC-LH Head Specifications**

Warranty	3 years
Construction	High temperature polymer housing Zinc plated steel wire lamp guard
Hardware	Zinc plated steel
Light source	15W, 1200 lumens, PAR 38 LED lamp Spring-loaded socket assembly
Power source	120V, 60Hz
Wiring	22.00 inch (559 mm) cord Recessed 3-prong IES (C-14) type plug
Ambient operating temperature	-40°C to +25°C

# Modular docklite Kits

Head and Arm Kits for Loading Dock Lighting



### **Arm Specifications**

Construction	1.60 inch square steel tube arms with lateral mobility joint Washers at all joints and bushings at bracket joints 40 and 60 inch double strut arms – standard
Finish	Safety yellow powder coat
Hardware	Zinc plated
Wiring	120V On-off switch and two (2) IEC type receptacles Ability to plug in and carry weight of dock light head and fan
Mounting	Powder coated steel mounting bracket
Warranty	1 year

## **Compliances**

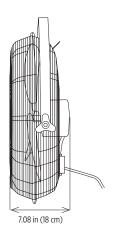
ETL/cETL Certified to:

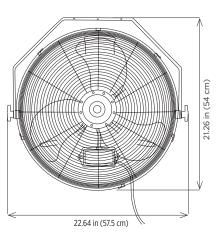
- UL 1598 Suitable for damp locations
- CSA C22.2 No. 250.0 equivalent

## **Accessories** (order separately)









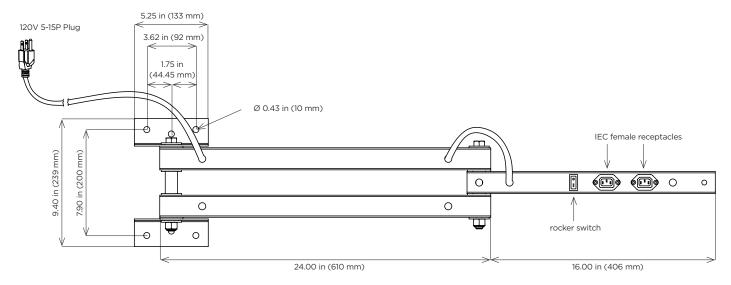
# Modular docklite Kits

Head and Arm Kits for Loading Dock Lighting

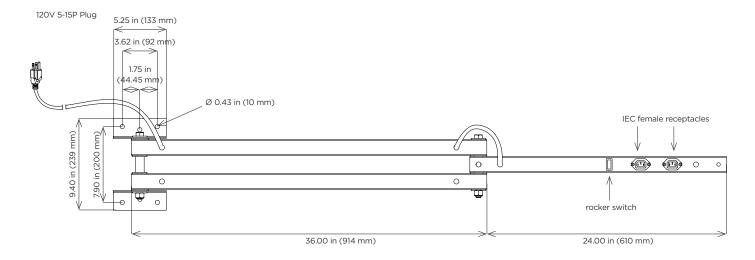


#### **Dimensions**

#### 40 Inch Arm



#### 60 Inch Arm



Product design and specifications are subject to change without notice. The most current version of this specification sheet can be found at www.phoenixlighting.com.